multiplication math facts

BINGO GAME

В	Ι	N	G	0	K II	3 x 12	4 x 0 4 x 4
2	10	В	I	N	G	0	1 X U 4 X 4
66	72	2	10	18	27	110	4 x 7 4 x 8
63	64	66	72	132	3	88	
15	30	63	64	Free	21	36	4 6
40	8	15	30	qq	50	C	unique
40		110	Q	5	12		

the hungry teacher

OMARTINA CAHILL-THE HUNGRY TEACHER

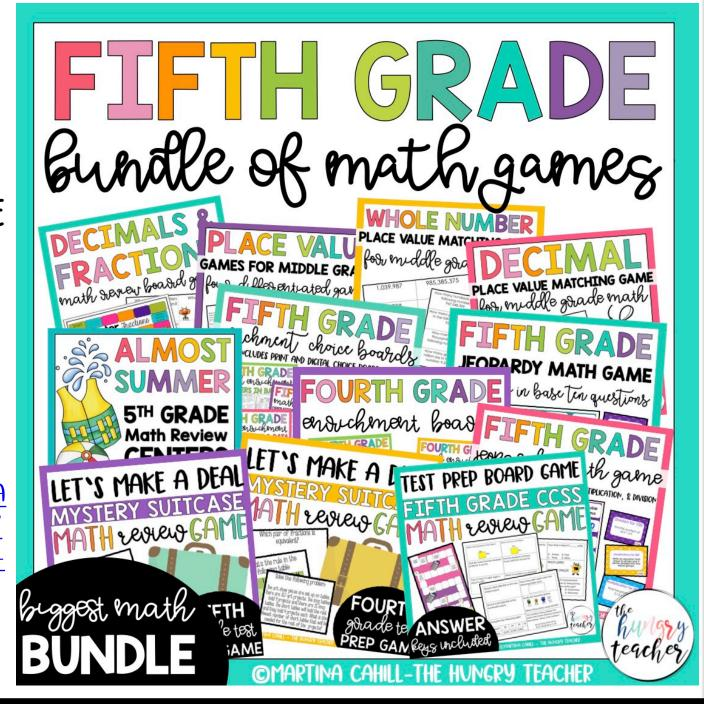
BINGO BOARDS

Be the first to know about new resources, new blog posts, and get exclusive freebies like this sent straight to your inbox



MEED TOMS OF MATH RESOURCES AND GAMES? GET MY 5TH GRADE BIG BUNDLE OF MATH GAMES AND **SAVE 20% BY** PURCHASING THE BUNDLE.


HTTPS://WWW.TEACHERSPA YTEACHERS.COM/PRODUCT/ FIFTH-GRADE-MATH-GAMES-HUGE-BUNDLE-OF-RESOURCES-2454055

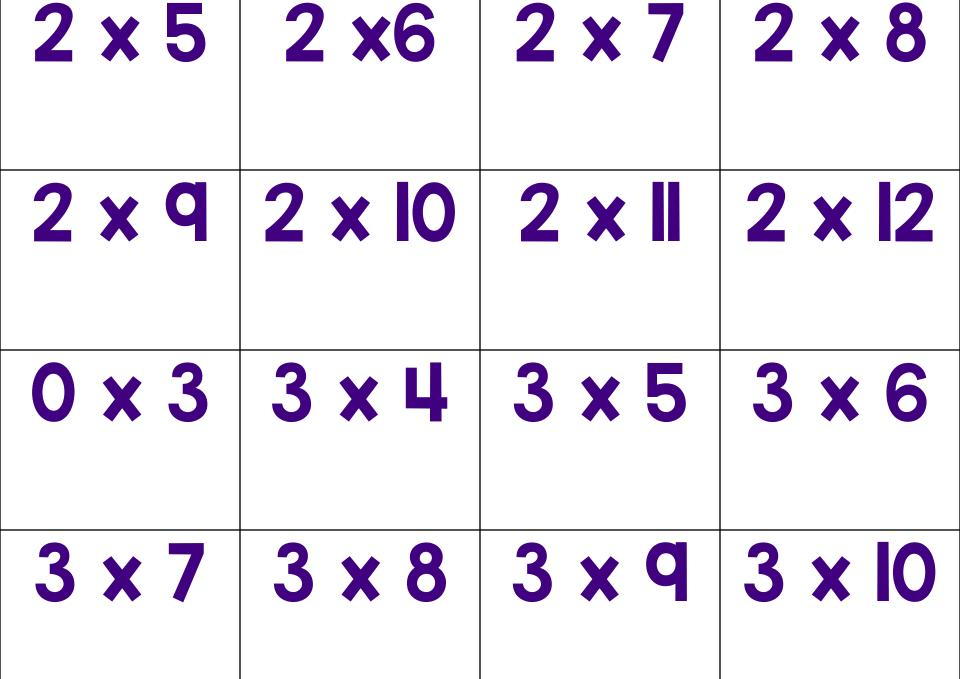


HI TEACHER FRIENDS,

- CUT OUT THE FOLLOWING MULTIPLICATION CARDS TO BE USED AS YOUR BINGO CARDS.
- THERE ARE 9 DIFFERENT BINGO BOARDS TO BE USED BY YOUR STUDENTS SO THAT STUDENTS HAVE DIFFERENT BINGO BOARDS.
- CALL OUT THE MULTIPLICATION PROBLEM AND THEN STUDENTS WILL MARK THE ANSWER ON THEIR BINGO BOARDS.
- FOR DURABILITY, LAMINATE THE MULTIPLICATION CARDS AND THE BINGO CARDS. IF THE BINGO CARDS ARE LAMINATED, STUDENTS CAN MARK WITH DRY ERASE MARKERS. OTHERWISE, JUST PRINT AND HAVE THE MARK ON THE PAGES.


HAPPY TEACHING!





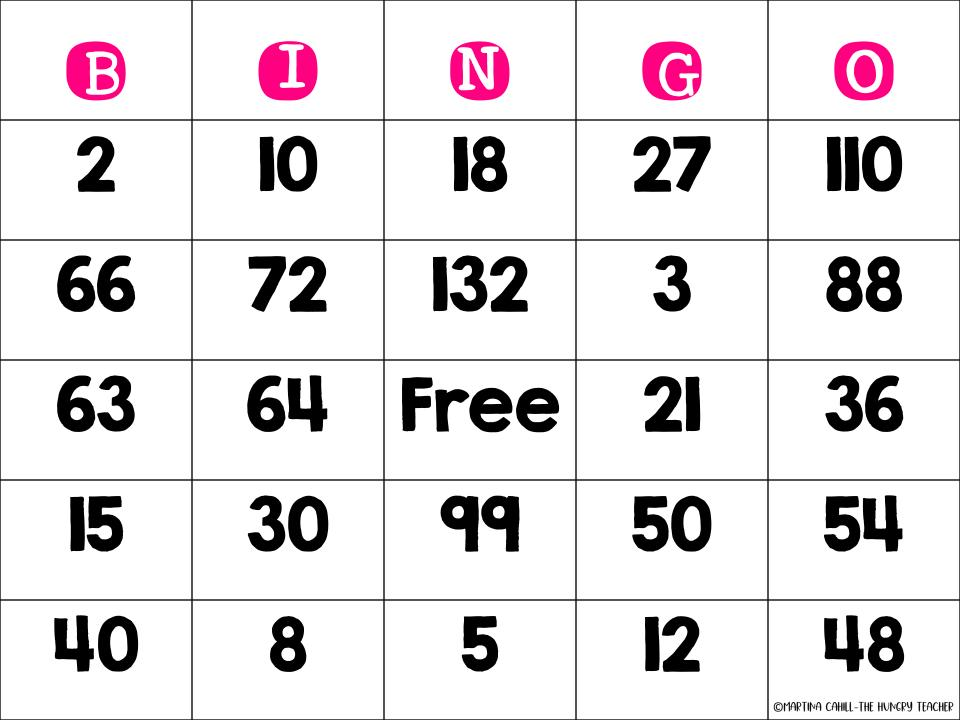
3 x || 3 x || 2 | 4 x 0 | 4 x 4 4 x 6 4 x 7 4 x 8 4 x 5 4 x 10 4 x 11 4 x 12 4 x 9 5 x 5 | 5 x 6 5 x7 5 x 0

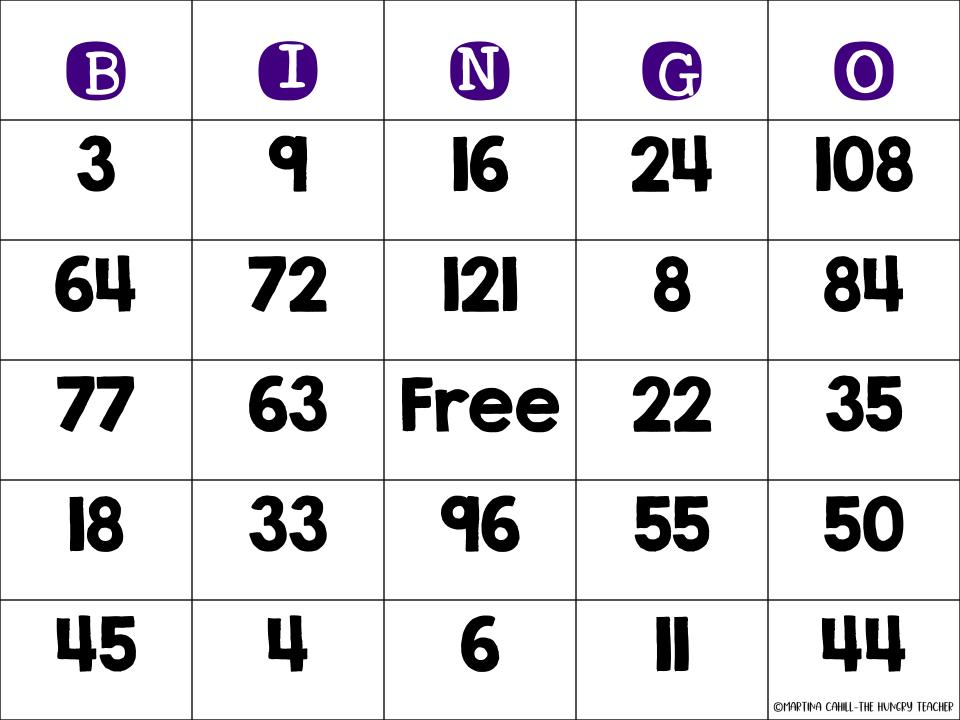
@MARTINA CAHILL-THE HUNGRY TEACHER

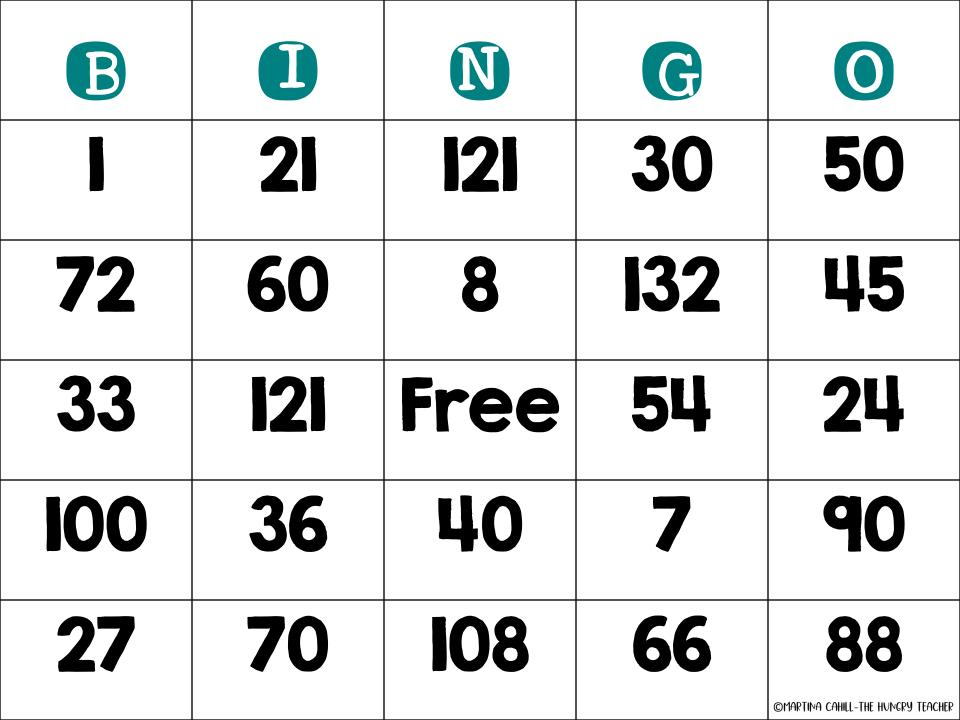


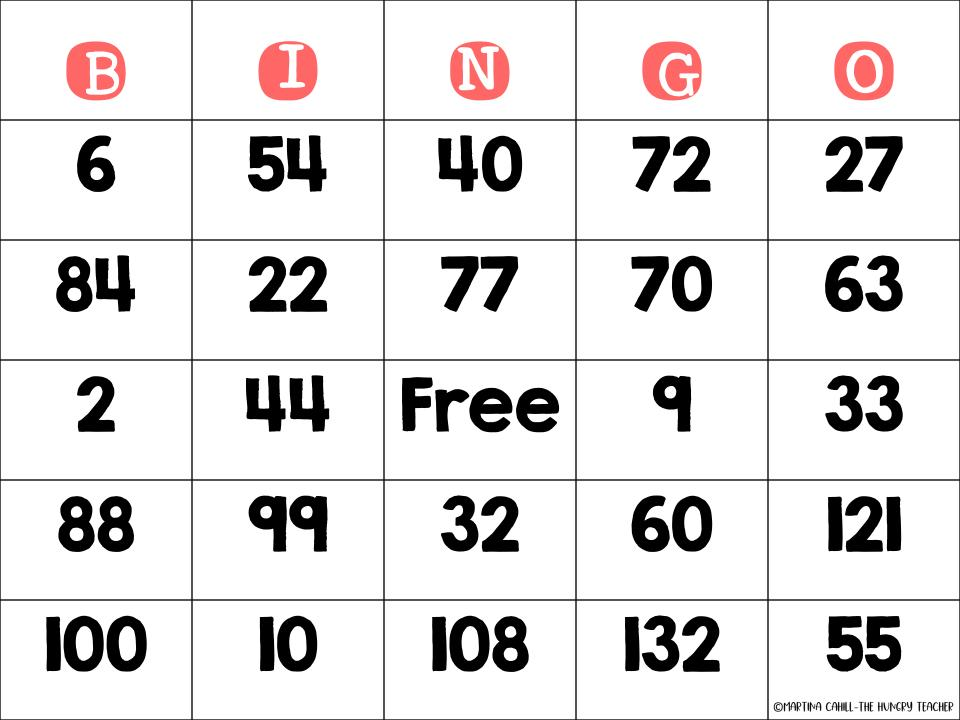
7 x 9 7 x 10 7 x 11 7 x 12 8 x 0 8 x 8 8 x 9 8 x 10 9 x 12 10 x 0 q x II OI X P

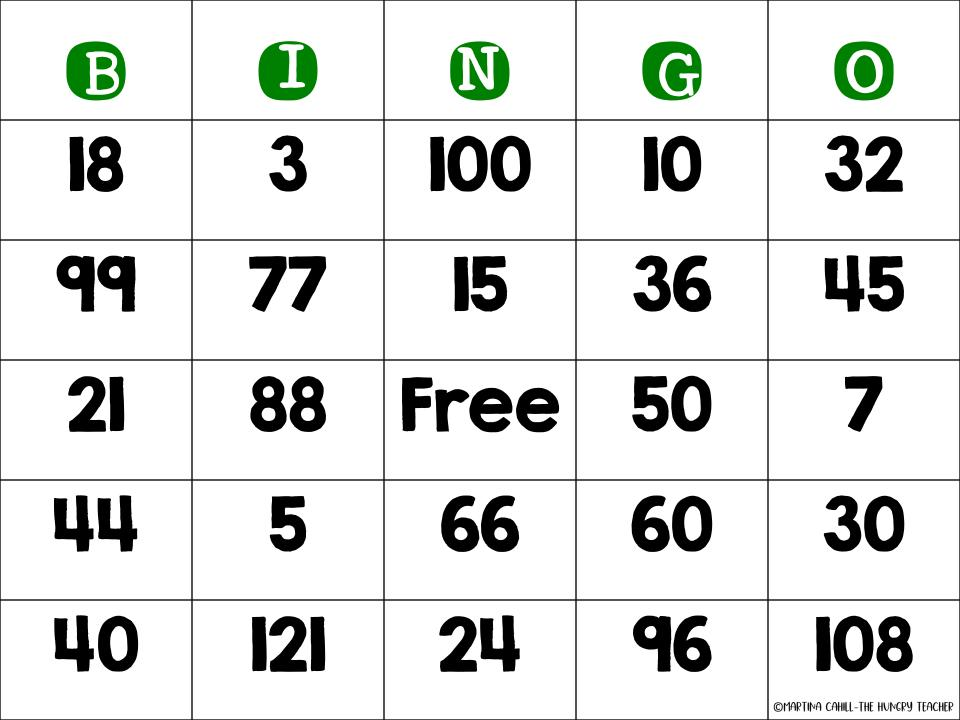
10	X	10 3		10	X	12		X	0
	X		12	12	X	0	12	X	12

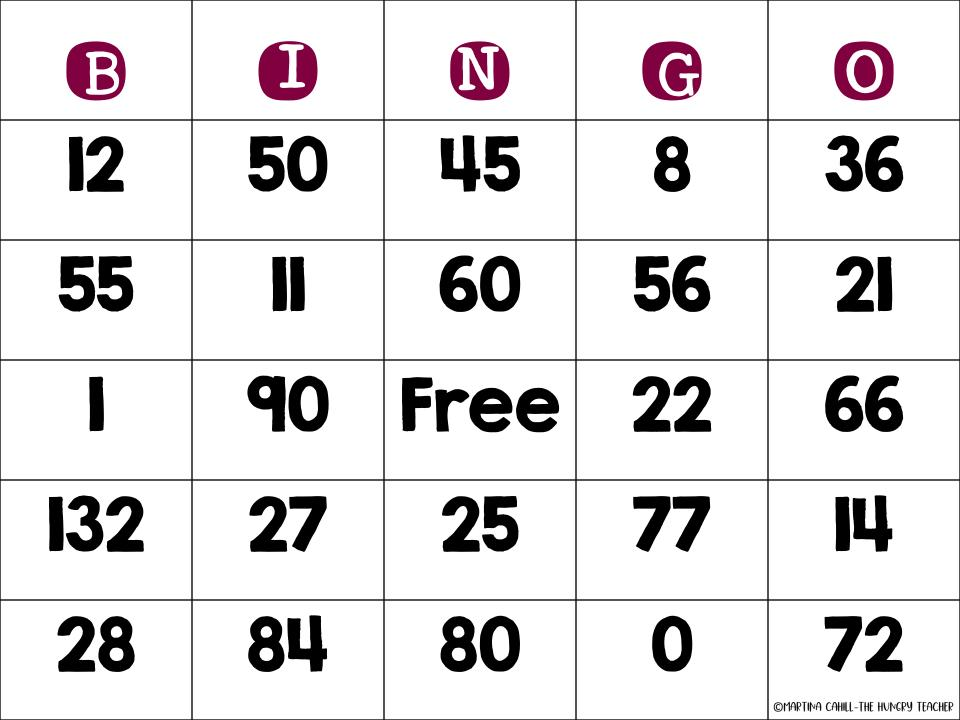




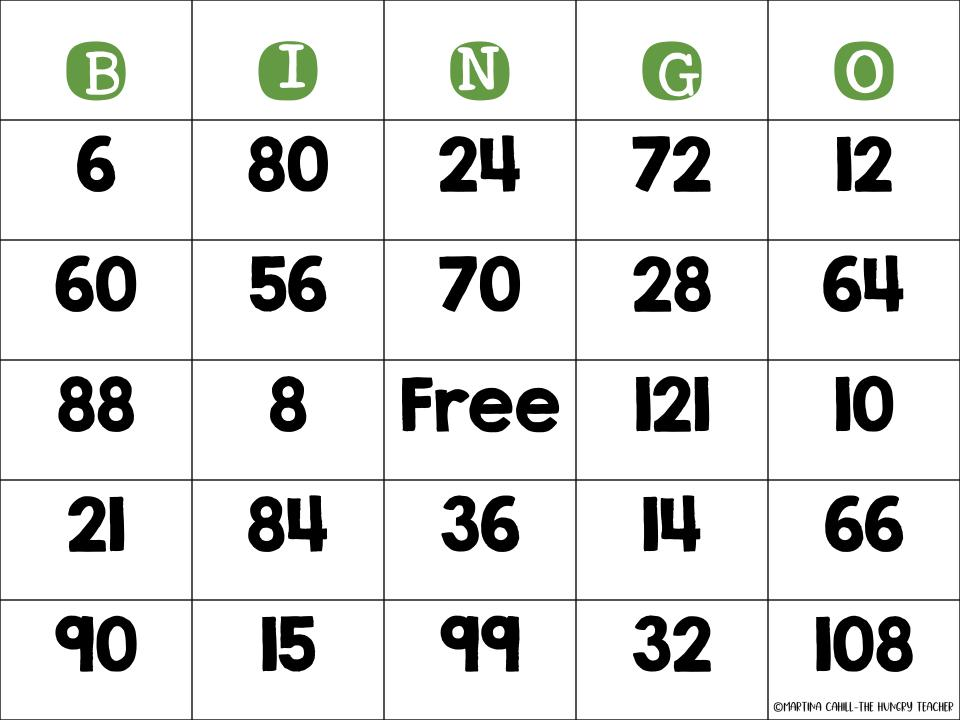


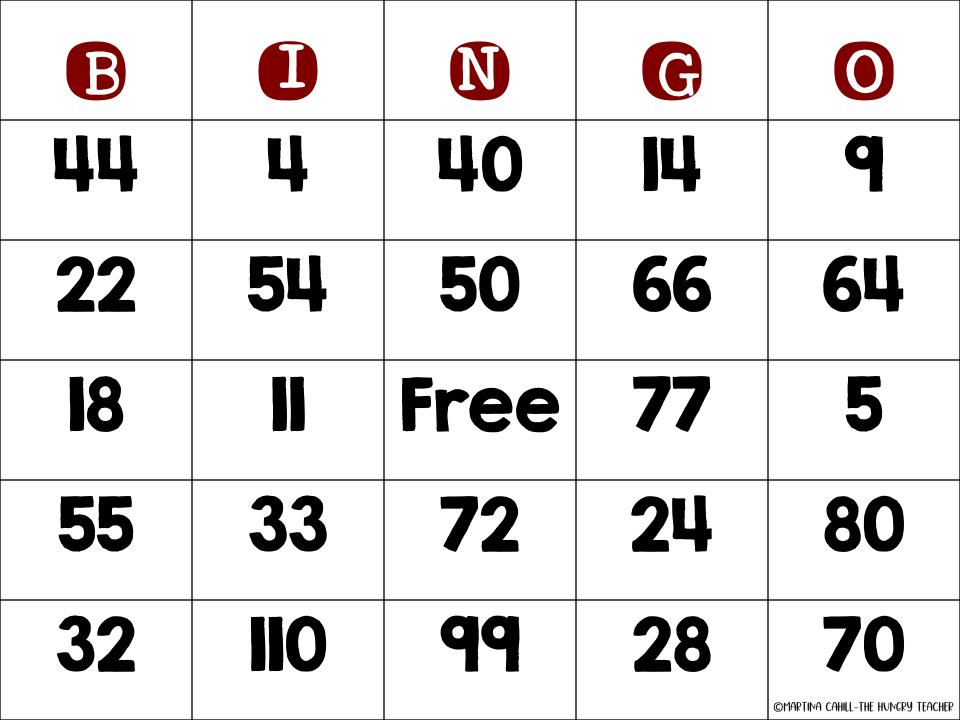






B	1		G	0
0	7	2 I	60	18
66	44	70	14	56
24	72	Free	80	33
32	45	84	40	9
	121	48	50	88 ©MARTINA CAHILL-THE HUNGRY TEACHER





LET'S MAKE A DEAL GAMES AVAILABLE FOR 4TH-6TH GRADES


























MATH RESOURCES AVAILABLE IN MY TPT STORE










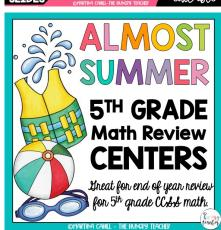

























EDITABLE RESOURCES FOR TEACHERS IN MY TPT STORE






zust addyour own book covers!




AND POSTERS
WITH GENRE,
& DEFINITIONS
INCLUDED.

ADD YOUR OWN BOOK COVERS TO EDITABLE POSTERS IN POWERPOINT (EASY TUTORIAL INCLUDED).









OTHER READING UNITS AVAILABLE IN MY STORE









POETRY AND VERSE



THOUGHT PROVOKING LESSONS TO DIG DEEPER INTO POETRY



CCSS informational

READING UNIT

The Original Congster



25 lessen plans and unterpart of the plant and unterpart of the plans and unterpart of the plant and unterpart of the plans and unterpart of the plant and u

OTHER MIDDLE SCHOOL ELA RESOURCES AVAILABLE IN MY STORE





teach with novels all year long!

each page of this document is copyrighted

YOU MAY NOT

- You MAY NOT claim any part of this document as your own.
- You MAY NOT share or sell anything based on this document.
- You MAY NOT post any part of this document online or on a skared server.
- For edilable resources, you MAY NOT edit them to be redistributed in any way, claimed as your own in any way, or altered and shared as if it were my original work.

YOU MAY

- This product is designed for personal use in one classroom (one teacher) only. For use in mulliple classrooms, please purchase additional licenses.
- FREEBIES: If you choose to share one of my freebies on your website or on social media, please share a link for people to download the item from me at the original source.
- BLOGGERS: Feel free to blog about using my products in your classroom, or use the cover page to a resource AS LONG AS you credit me and provide a link to the item at the original source.

THANK YOU FOR YOUR PURCHASE AND FOR YOUR SUPPORT IN PROTECTING MY WORK

THANK YOU



connect with me

TEACHERSPAYTEACHERS.COM/STORE/MARTINA -CAHILL-THE-HUNGRY-TEACHER

THEHUNGRYTEACHERBLOG.COM

THEHUNGRYTEACHER8TH



Ronts by: KG Fonts



