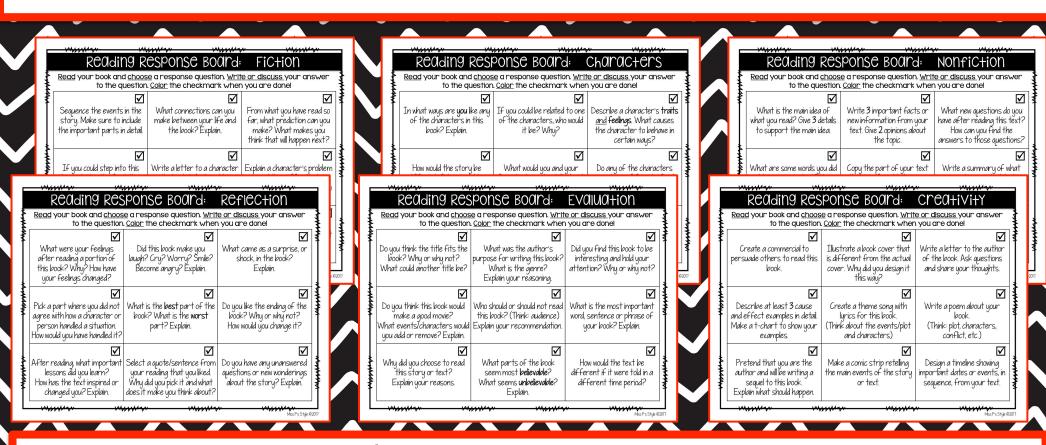
# Reading Response Choice boards



6 Choice boards with 9 response questions!

Fiction, Characters, Nonfiction, Reflection, Evaluation and Creativity

#### Instructions:

These choice boards are best preserved when they are printed onto cardstock (white or colored) and laminated. However, they can be printed on printer paper and be preserved!

Students can easily can use a Vis—à—Vis or Expo marker to color the boxes! These can also be printed for students to track their reading responses independently, and they can color the boxes when completed.

It is as simple as printing and they are ready to use!

#### Various ways to use these reading response choice Boards:

\*Guided Reading Table: These are a great tool to use when wanting to teach certain concepts or ways to respond in a small group setting. They can be used in incorporating writing or an oral discussion.

\*Independent Reading Time: These boards will give several response question choices for students to use

at the end of their independent reading time. They can share with a partner or two, after!

\*Turn & Talk: These can easily be incorporated into turn & talk time! You can choose a question (or they can) and they will take turns responding orally.

\*Partner Time: Students can respond to your read aloud by pairing with a buddy and working on a question

from the choice board together!

\*Literature Circles: These will guide students with oral discussions/written responses to their group book!

\*Morning Work: These are perfect, quiet activities to start off your morning while students are arriving to school! They can respond from the previous day or from a fresh morning read!

\*Homework: Students will stay engaged when selecting a question from a choice board to enhance their

nightly reading—they can keep track by coloring a checkmark box once completed.

\*Early Finishers: Are your students completing classwork at varying speeds? Give them a choice board while they wait for others to finish!

\*Quick-Check Assessments: You can easily take a reading/writing grade based on their quality and depth of

writing and response!

# Reading Response Board: Fiction

Read your book and <u>choose</u> a response question. <u>Write or discuss</u> your answer to the question. <u>Color</u> the checkmark when you are done!



Sequence the events in the story. Make sure to include the important parts in detail.



What connections can you make between your life and the book? Explain.



From what you have read so far, what prediction can you make? What makes you think that will happen next?



If you could step into this story, what is the first thing you would do?



Write a letter to a character in the book. What would you say to that character?

Explain a character's problem and then offer that character your advice on how to solve his/her problem.



Choose one character and explain why you would or would not want to have him/her as a friend in real life.



Describe the setting(s) in the story. Can you make any connections to the place(s)?



Explain what you feel is the theme of the story.

Support your thinking using evidence from the book.

# Reading Response Board: Characters


Read your book and <u>choose</u> a response question. <u>Write or discuss</u> your answer to the question. <u>Color</u> the checkmark when you are done!



In what ways are **you** like any of the characters in this



If you could be related to one of the characters, who would it be? Why?



Describe a character's **traits** and **feelings**. What causes the character to behave in certain ways?



How would the story be different if it were told in another character's point of view? Explain.

book? Explain.



What would you and your favorite character talk about over dinner? Describe the conversation.



Do any of the characters remind you of friends, family or other people you know? Explain.



Which character would you like to be in this book?
Why?



Write about what would happen if you brought one of the characters with you to school for a day.



How did a character's actions affect other characters in the story? Explain in detail.

### Reading Response Board: Nonfiction

Read your book and <u>choose</u> a response question. <u>Write or discuss</u> your answer to the question. <u>Color</u> the checkmark when you are done!

What is the main idea of what you read? Give 3 details to support the main idea.

 $\checkmark$ 

Write 3 important facts or new information from your text. Give 2 opinions about the topic.  $\checkmark$ 

What new questions do you have after reading this text?
How can you find the answers to those questions?

 $\checkmark$ 

What are some words you did not know in your text? Use a dictionary or context clues to explain the meanings.  $\checkmark$ 

Copy the part of your text that you found to be very interesting. Explain why it is interesting to you. V

Write a summary of what you read in your text today.

 $\overline{\mathbf{V}}$ 

Does this topic remind you of another topic or text you have read about before?

What text features do you see within your text? Give some examples and explain their purpose.

V

What are your feelings and/ or thoughts about this topic. Explain.

## Reading Response Board: Reflection

Read your book and <u>choose</u> a response question. <u>Write or discuss</u> your answer to the question. <u>Color</u> the checkmark when you are done!

V

What were your feelings after reading a portion of this book? Why? How have your feelings changed?

 $\checkmark$ 

Did this book make you laugh? Cry? Worry? Smile? Become angry? Explain. What came as a surprise, or shock, in the book? Explain.

V

Pick a part where you did not agree with how a character or person handled a situation. How would you have handled it?

What is the **best** part of the book? What is the **worst** part? Explain.

Do you like the ending of the book? Why or why not? How would you change it?

 $\checkmark$ 

After reading, what important lessons did you learn?
How has the text inspired or changed you? Explain.

Select a quote/sentence from your reading that you liked. Why did you pick it and what does it make you think about?

Do you have any unanswered questions or new wonderings about the story or text?

Explain.

### Reading Response Board: Evaluation

Read your book and choose a response question. Write or discuss your answer to the question. Color the checkmark when you are done!



Do you think the title fits the book? Why or why not? What could another title be?

What was the author's purpose for writing this book? What is the genre? Explain your reasoning.

Did you find this book to be interesting and hold your attention? Why or why not?

Do you think this book would make a good movie? What events/characters would you add or remove? Explain.

Who should or should not read this book? (Think: audience) Explain your recommendation.

What is the most important word, sentence or phrase of your book or text? Explain.

Why did you choose to read this story or text? Explain your reasons.

What parts of the book seem most believable? What seems unbelievable? Explain.

How would the text be different if it were told in a different time period?

### Reading Response Board: Creativity

Read your book and <u>choose</u> a response question. <u>Write or discuss</u> your answer to the question. <u>Color</u> the checkmark when you are done!



Create a commercial to persuade others to read



Illustrate a book cover that is different from the actual cover. Why did you design it this way?



Write a letter to the author of the book. Ask questions and share your thoughts.



Describe at least 3 cause and effect examples in detail. Make a t-chart to show your examples.

this book.



Create a theme song with lyrics for this book. (Think about the events, plot and people/characters)



book.
(Think events, plot, characters, conflict, etc.)



Pretend that you are the author and will be writing a sequel to this book.

Explain what should happen.



Make a comic strip retelling the main events of the story or text.



Design a timeline showing important dates or events, in sequence, from your text.



# Miss P's Style



Thank you for purchasing my product! I love providing meaningful learning experiences to students around the world, and for this reason, I began creating resources for Teachers Pay Teachers in July 2015. It is my goal to provide you with interactive, student-centered and hands-on opportunities you can use over and over again for years to come!

If you find an error in my product, please e-mail me at MissPsStyle@gmail.com and I will fix it as soon as I possibly can. If you have additional questions about any product, please e-mail me! I am quick to respond and love helping buyers get the best use out of anything I create. I believe "two heads are better than one", and I will always offer additional suggestions if you need them!

Please take time to leave valuable feedback! Not only does this help others to learn more about this product and your experience, but it also earns you TpT credits to use on future purchases! I respectfully ask that you contact me, prior to leaving negative feedback, if there is a technical or grammatical issue with my product. I do proofread several times, but mistakes do happen. Team TpT is great for troubleshooting technical issues like, files not opening or printing, and I would highly encourage you to contact them at <a href="https://www.teacherspayteachers.com/Contact">https://www.teacherspayteachers.com/Contact</a> if this should happen to you.

Thank you, again, for supporting my store! Make sure to follow me to see new products that are posted. Following me will also keep you informed on when I throw a sale! Yay!!

Happy Teaching! Miss P's Style



#### Thank you for respecting my work!

Purchase of this product entitles the purchaser with the right to reproduce any pages for single classroom use only. Duplication of this product for a grade level, an entire school, an entire school system or for commercial purposes is <u>not</u> allowed without written permission from the publisher: Miss P's Style. If you would like to share this resource with others, please direct them to my store:


<a href="https://www.teacherspayteachers.com/Store/Miss-Ps-Style">https://www.teacherspayteachers.com/Store/Miss-Ps-Style</a> for their individual purchase. You may also purchase additional licenses, at a discount, for each person who wishes to have access to using this resource.

Note: Copying any part of this product and placing it on the internet in any form (even a personal or classroom website) is <u>strictly forbidden</u> and is a violation of the Digital Millennium Copyright Act (DMCA). These items can be picked up in a Google search and then shared worldwide for free.


#### You May Also Like:

Check out some of my TpT products below!






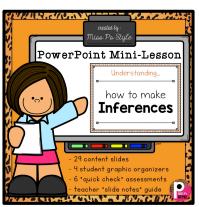












#### Stay Connected!

Click the icon below to follow me!



Facebook:

Miss P's Style



TpT:

Miss P's Style



Instagram:

@MissPs\_Style

#### Credits:

I want to give a special thanks to TpT sellers who enhanced the look of my product!





