

This powerpoint contains some ideas for home learning during lockdown. Aim to do about 40 mins of home learning a day completing **at least 4 activities** there is a <u>schedule idea on slide 3.</u>

Do what you can but above all else look after yourselves, stay safe and spend time with your whanau.

Connect



Room 11, 12 and 14 private Facebook page: Share your home learning here!

https://www.facebook.com/groups/pukekohenorthroom11/about

Please keep checking in on our facebook page, we will be adding lots of great things to do at home, and going live with story reading, mini lessons, and other fun things.

Whaea Robyn - Room 11

Ph: 0272358819

Email: <u>rchavez@pukekohenorth.school.nz</u>

Whaea Kiah - Room 14

Ph: 021770422

Email:ksaunders@pukekohenorth.school.nz

Suggested schedule	Optional extras	
Phonics/ Handwriting: Practice writing and reading the letters and words of the week.	Te Reo: Practice your Pepeha and learn colours.	
Writing: Write one sentence using the prompts Practice writing name (first and last)	Manage myself - Do one job to help someone in my house. (Make my bed, tidy up, pick up litter, weed the garden, help with cooking/baking etc)	
Short fruit break/ Fitness	Try one of the bonus activities	
Reading - Read one of the books plus a read along if wanted.	Games: Play a game with your family and have lots of fun. Eg eye spy, snakes and ladders, puzzle, lego,	
Maths - Pick something from the slide or count things around the house.	Before bed: Read a story with someone in your house.	

New hard packs coming this week - check your mail box.

The packs include stationery, reading books (e.g school journals), subject specific learning materials and fun activities. Parent and whānau guidance is also included to support children learning from home.

- Contact me if it hasn't arrived!




Reading eggs

I highly recommend downloading reading eggs for your Tamariki they have a 30 day free trial and it gamifies learning so your kids won't even realise they are learning with all the fun they are having! It makes learning so much easier.

This also includes a trial for a maths and phonics version too!

https://readingeggs.co.nz/parents/signup/





Zoom

I am starting up zooms for everyone this week I will text out the link on the day and post it in the facebook page too.

Zoom is a great way to connect and get some learning done.

Zooms can be done on a device with a camera or a phone.

Please have ready the device and some pens and paper for the kids.

Can't wait to see you there!!!



ZOOM CHEAT SHEET FOR BEGINNERS

If you've never used ZOOM before, here are a few easy steps to get you started.

If you don't have a hyperlink:

- 1. Open up your web browser and log into Zoom.com
- 2. Click on join a meeting
- 3. Type in the meeting ID and click join
- 4. You may need to click on [open.zoom.us], especially the first time
- 5. Click join with computer audio

If you were given a hyperlink:

- Click on the link and it should take you directly to the meeting.
- 2. Follow steps 4 & 5 as stated above.

Helpful Tips:

- Your microphone and video controls are in the bottom left corner. Please keep on mute unless you are speaking.
- If you are accessing Zoom from a tablet or your cell phone, you will need to first download the Zoom app.
- 3. At the top of the page, you will see other participants.
- 4. Please be respectful of others speaking and wait your turn.

Zoom and FB live Schedule Week 8 13th - 17th September



Sessions will be between about 30 mins depending on engagement and content.

They will all be posted on the fb page and I will also send out the links as a text the night before or morning of.

Sessions are being run by all the junior teachers for everyone to join and there are also some full school assemblies.


Feel free to email or text me feedback or any requests around times and content.



Phonics - This week's focus: W w, H h

We are learning all about letters! We want to know the names of the letters, sounds they make and words they start with. Some activities you can do at home.


- Listen to and sing the phonics song 2
- Practice writing letters (chalk, pens, colours etc.)
- Play "I spy something starting with ... (letter sound)"
- Sound out words when reading and writing.
- This weeks main letters are W w, H h.
- Here are some words to sound out and write with your kids.
- Web, wing, wag, wink, wet, hat, hen, hit, hut, hand, waha, waka, hipi



This weeks focus words

wing	wet	hand	waka
wag	wink	waha	web
hut	hit	hat	hen


Can you match the focus words to a picture?




Phonics - cont

You can read the BSLA books that go with the phonics programme we are doing below. The link takes you to the book PDF and audio recording. Room 12 are reading the <u>Kakano - Seed Books</u>

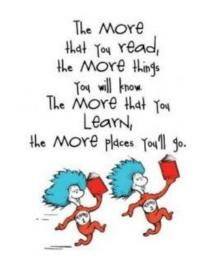
This weeks book:





Reading

 Practice your kids sight words help them sound them out and once they know them they can practice writing them. (They are in their book bag if you don't have them or they learn them all and need the next sheet please let me know.)



- Read stories to your child whenever you can you can go on youtube, <u>Epic</u> and Storytime Online for more books.

Storyline Online

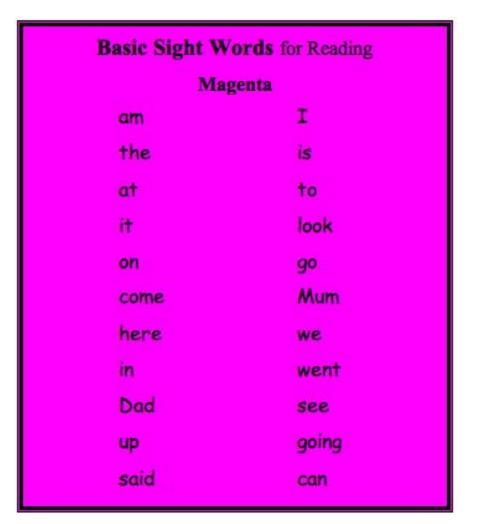
- Read the <u>ready to read books</u> with your child, aiming for about one a day or the phonics ones on the previous slide. I will link them in the images on next slide.

Click on the links

Sight words

Magenta

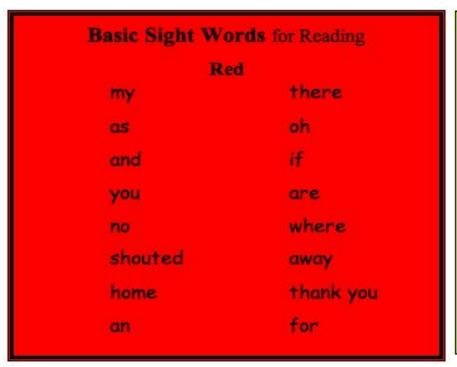
- Zaira
- Valentino
- Romeo
- Wairua
- Peno
- Leeroy
- Rome
- Peroniyah
- James
- Grant
- Damien
- Manu



Sight Words


RedMilly
Dalizae
Manana


YellowZaiyn
Dalizae



Basic Sight Words for Reading Yellow		
she	not	
with	they	
after	help	
big	this	
will	little	

Magenta










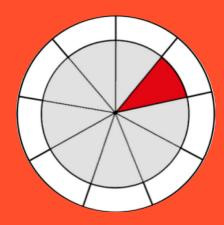


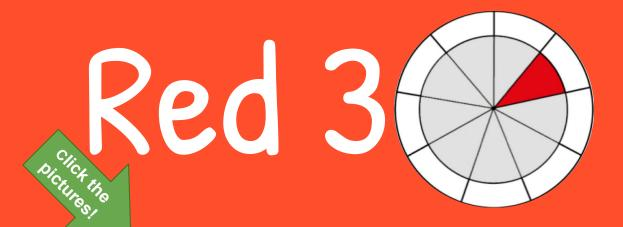
Red 1/2



























































Writing - Draw a picture then write about it!

Help students to write some stories (about 2-3 sentences) once a day.

Help them sound out the words allowing them to trace over your writing or writing without tracing if they are more confidant.

Some ideas of things you can write about include:

- What is your favourite movie and why?
- What is a food you like to make?
- How many people are in your family?
- Write a letter to someone special.

Other tasks: copy words from around the house and practice writing their name full

•

Maths - Number and fractions

Your kids are learning about counting to 100. Numbers before and after 20 and counting in 2's you can play games with them asking and talking about numbers and play the linked songs.

DICE GAME: roll two dice Write an equation to match the dots you see eg 5+1=6. Repeat this 10 times

Fractions

When we get back to school we are going to start learning about fractions! Here are some activities you can do at home to start learning about fractions-

- Help your grown up make a sandwich and cut it in half.
- Make a pile of 10 objects and split them into 2 equal groups. How many are in each group? How many would be in each group if there were 4 equal groups?











Link to a booklet on number bonds

to 10



$$+ 7 = 10$$

$$+ 1 = 10$$

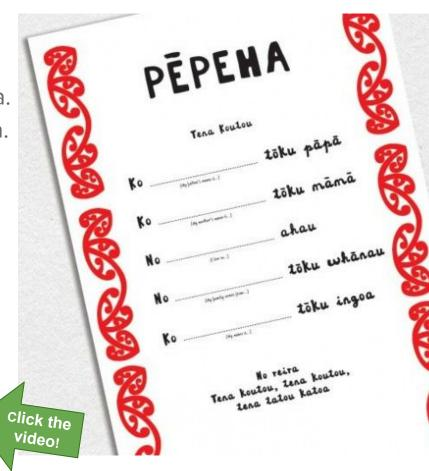
Te Reo Maori



- Encourage your child to practice their Pepeha.
- Learn the new six60 song about NZ's Pepeha.

Animals - Learn some animal names in te reo Maori.





<u>Challenge</u> - Record your child doing their pepeha

This week it is Maori language week and your challenge is to record your child doing their pepeha and post on the facebook page.









Te Wiki o te Reo Māori!

13th - 19th Mahuru 2021

* How to introduce yourself in te reo Māori https://www.youtube.com/watch?v=Tm2v f2XoiWs

Watch this video to learn about the history of te reo Māori https://www.youtube.com/watch?v=-EU1||1

3LTd4

* Play this quick quiz from Te Papa https://www.tepapa.govt.nz/discover-coll ections/read-watch-play/maori/te-reo-m aori-quiz and this longer one from Newshub

https://tinyurl.com/zs54mmc8

* Learn some kīwaha (sayings) here

https://www.youtube.com/watch?v=QOz





13-19 Mahuru 2021

Te Wiki o te Reo Māori

Pureihia tēnei Kahoot!

https://tinyurl.com/283
3896s







ohorere









nervous









manahau



excited







calm





kei te pēhea koep







Pōuri Sad



Manahau Excited



Māuiui



Riri



Ngenge







Bored/Fed up




Mataku



Some songs the tamariki love











Fitness



Create an obstacle course in the backyard.

Go on a nice walk with your bubble, run around the backyard 5 times.

Some great videos for a wiggle are below!









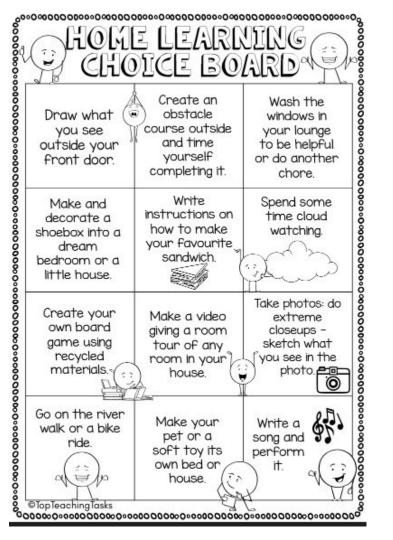


Extra activities

Picture,

Try out the home learning to links to the <u>schedule</u> <u>here</u> and TVNZ below.



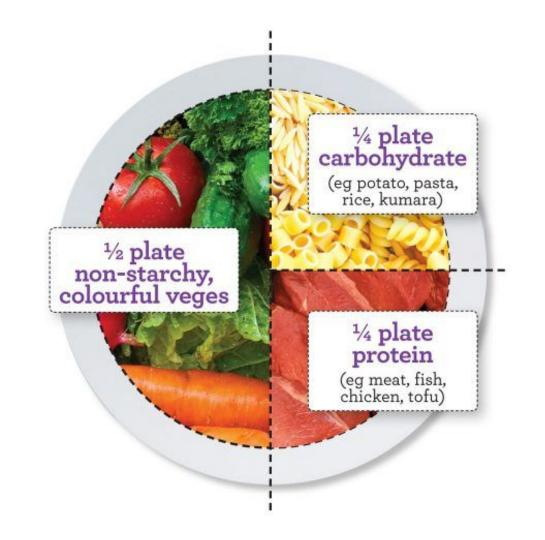


Inquiry

This is an example of a healthy plate. We need to make sure we have a range of foods, and most of them should be vegetables.

Can you find things in your house that fit into each category?

How about you have a go at creating your own healthy plate meal and post it to our Facebook page.




Old BSLA phonics plus ready to read books

Letters from previous weeks this term


- Mm, Dd, Aa
- Pp, Tt, Oo
- Cc, Ll, Ee
- N n, B b, U u
- Ss, Ff, Ii
- Gg, Rr

 Click on the Pictures













Listen to these stories!

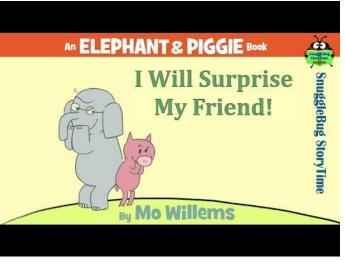












Stay safe!

Have a safe lockdown message me if you need help with any of the resources. If there is interest I can run some zoom sessions. Hopefully we can be out of this







A health and safety song for children going back to school after being quarantined at home







NZ Guidelines

video!









- Ralph Waldo Emerson

BE SILLY