

This powerpoint contains some ideas for home learning during lockdown. Aim to do about 40 mins of home learning a day completing **at least 4 activities** there is a <u>schedule idea on slide 3.</u>

Do what you can but above all else look after yourselves, stay safe and spend time with your whanau.

Connect



Room 11, 12 and 14 private Facebook page: Share your home learning here!

https://www.facebook.com/groups/pukekohenorthroom11/about

Please keep checking in on our facebook page, we will be adding lots of great things to do at home, and going live with story reading, mini lessons, and other fun things.

Whaea Robyn is on medical leave this week so please contact Whaea Kiah for support.

Whaea Kiah - Room 14

Ph: 021770422

Email:ksaunders@pukekohenorth.school.nz

Suggested schedule	Optional extras	
Phonics/ Handwriting: Practice writing and reading the letters and words of the week.	Te Reo: Practice your Pepeha and learn colours.	
Writing: Write one sentence using the prompts Practice writing name (first and last)	Manage myself - Do one job to help someone in my house. (Make my bed, tidy up, pick up litter, weed the garden, help with cooking/baking etc)	
Short fruit break/ Fitness	Try one of the bonus activities	
Reading - Read one of the books plus a read along if wanted.	Games: Play a game with your family and have lots of fun. Eg eye spy, snakes and ladders, puzzle, lego,	
Maths - Pick something from the slide or count things around the house.	Before bed: Read a story with someone in your house.	

There will be no more hard packs delivered before the holidays.

If we are still not back after the break we will get more out to you as soon as term 4 starts.




Reading eggs

I highly recommend downloading reading eggs for your Tamariki they have a 30 day free trial and it gamifies learning so your kids won't even realise they are learning with all the fun they are having! It makes learning so much easier.

This also includes a trial for a maths and phonics version too!

https://readingeggs.co.nz/parents/signup/






Phonics

We are learning all about letters! We want to know the names of the letters, sounds they make and words they start with. Some activities you can do at home.

- Listen to and sing the phonics song 2
- Practice writing letters (chalk, pens, colours etc.)
- Play "I spy something starting with ... (letter sound)"
- Sound out words when reading and writing.
- Here are some words to sound out and write with your
- Web, wing, wag, wink, wet, hat, hen, hit, hut, hand, waha, waka, hipi



This weeks focus words


flag	flip	stamp	sip
snip	sit	slip	gran
frog	frost	noke	fish

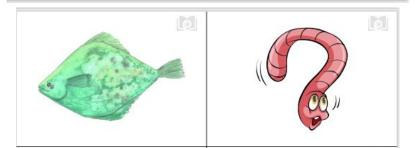
Can you match the focus words to a picture?












This weeks focus words


wing	wet	hand	waka
wag	wink	waha	web
hut	hit	hat	hen


Can you match the focus words to a picture?




Polich the Polich the


















Phonics - cont


You can read the BSLA books that go with the phonics programme we are doing below. The link takes you to the book PDF and audio recording. Room 11 and 14 are reading the <u>Kakano - Seed Books</u>







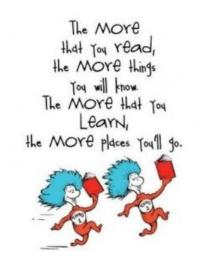




Click on the Pictures

Reading

 Practice your sight words help them sound them out and once they know them they can practice writing them. (They are in their book bag if you don't have them or they learn them all and need the next sheet please let me know.)



- Read stories to your child whenever you can you can go on youtube, <u>Epic</u> and Storytime Online for more books.

Storyline Online

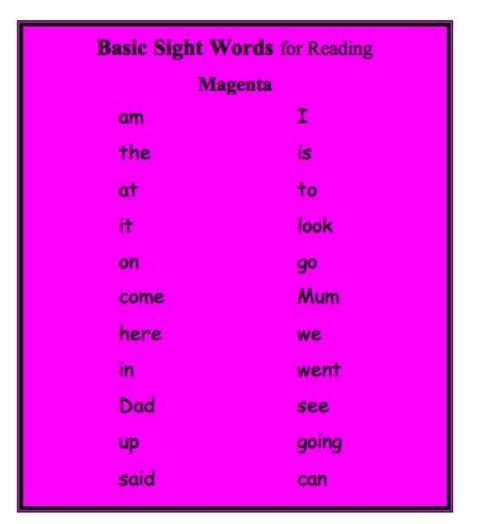
Click on the links

- Read the <u>ready to read books</u> with your child, aiming for about one a day or the phonics ones on the previous slide. I will link them in the images on next slide.

Sight words

Magenta

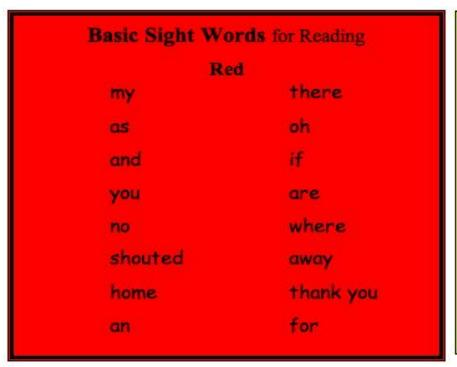
- Zaira
- Valentino
- Romeo
- Wairua
- Peno
- Leeroy
- Rome
- Peroniyah
- James
- Grant
- Damien
- Manu



Sight Words


RedMilly
Dalizae
Manana


YellowZaiyn
Dalizae



Basic Sight Words for Reading				
Yellow				
like	play			
she	not			
with	they			
after	help			
big	this			
will	little			

Magenta










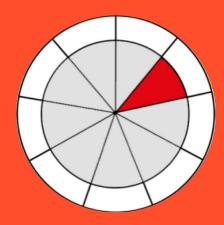


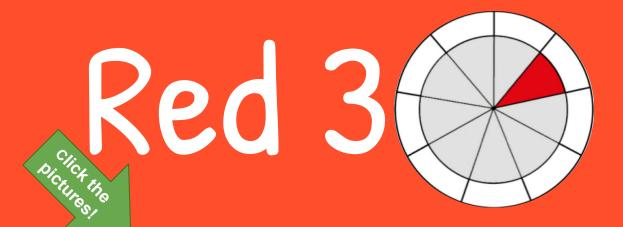
Red 1/2


























ELOW Pichings,































Writing - Draw a picture then write about it!

Help students to write some stories (about 2-4 sentences) once a day.

Help them sound out the words and remind them of the sight words that they know. Focus on a full stop at the end of an idea and a capital letter at the beginning.

Some ideas of things you can write about include:

- If a dragon came to school
- If I were a princess
- The day I got lost in the bush
- My favourite sandwhich.





Other tasks: copy words from around the house and practice writing their name full

.

Maths - Number and fractions

Your kids are learning about counting to 100. Numbers before and after 20 and counting in 2's you can play games with them asking and talking about numbers and play the linked songs.

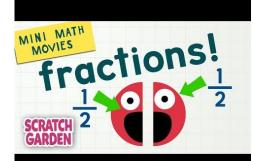
DICE GAME: roll two dice Write an equation to match the dots you see eg 5+1=6. Repeat this 10 times

Fractions

When we get back to school we are going to start learning about fractions! Here are some activities you can do at home to start learning about fractions-

- Help your grown up make a sandwich and cut it in half.
- Make a pile of 20 objects and split them into 2 and 4 equal groups. How many are in each group? How many would be in each group if there were 4 equal groups?
- Make a pile of 18 and 16 , how many equal groups can you make with these numbers











Link to a booklet on number bonds

to 10




$$| - + 9 = 10$$

$$+ 1 = 10$$

$$+ 7 = 10$$

<u>Challenge</u> - Record your child doing their pepeha

This week it is Maori language week and your challenge is to record your child doing their pepeha and post it to the facebook page (or send it to your teacher). This might be something you also want to share with your Whanau as it is a special thing to learn and share.



Some songs in te reo maori











Some songs the tamariki love













l'm just a puppy dog, A happy kind of guy. I'm not a fussy dog But sometimes I could cry. When other dogs get biscuit treats And Pal and Champ and Jellymeat I think – that would be great! But you should see what's on my plate! They give me

Fitness



Create an obstacle course in the backyard.

Go on a nice walk with your bubble, run around the backyard 5 times.

Some great videos for a wiggle are below!











Make a Jelly to share with your family

- Could you write down the steps you took to make your jelly, how did it taste?
- What could you add to the jelly to make it super tasty.







Have a go at making popcorn in a pot

Try adding:

Chocolate - brown and white

Smarties

Honey and butter

Be careful and get an adult to help you.

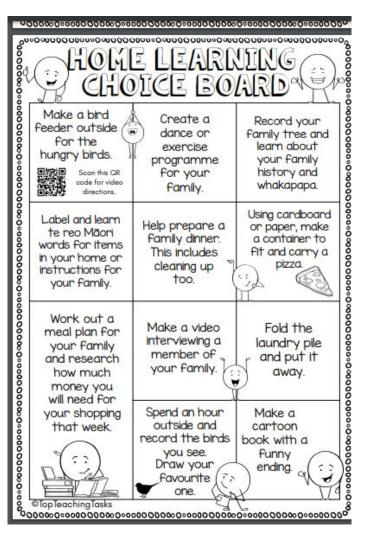


Extra activities

Dicture,

Try out the home learning to links to the <u>schedule</u> <u>here</u> and TVNZ below.





Art

Give this fun art a try with the resources you already have at home!!

Find a selection of twigs, leaves and other natural resources and make a nature mobile. You will be surprised what you can find.

You will need some larger sticks for the top and some string or wool to tie everything Together.

Have a try at making a petal sand saucer.











Inquiry - all about Spring

Learning about the season of spring.


Watch some videos and talk to someone in your family about spring.








Learn the names of some spring things in Te Reo Maori






Old BSLA phonics plus ready to read books

Letters from previous weeks this term


- Mm, Dd, Aa
- Pp, Tt, Oo
- Cc, Ll, Ee
- N n, B b, U u
- Ss, Ff, Ii
- Gg, Rr


 Click on the Pictures













Listen to these stories!

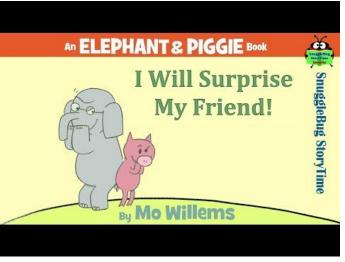












Stay safe!







click the

video!