

This powerpoint contains some ideas for home learning during lockdown. Aim to do about 40 mins of home learning a day completing **at least 4 activities**

Do what you can but above all else look after yourselves, stay safe and spend time with your whanau.





Room 11, 12 and 14 private Facebook page: Share your home learning here!

https://www.facebook.com/groups/pukekohenorthroom11/about

Please keep checking in on our facebook page, we will be adding lots of great things to do at home, and going live with story reading, mini lessons, and other fun things.

Whaea Robyn - Room 11 Ph: 0272358819 Email: <u>rchavez@pukekohenorth.school.nz</u>

Whaea Kiah - Room 14 Ph: 021770422 Email:<u>ksaunders@pukekohenorth.school.nz</u>

Phonics

We are learning all about letters! We want to know the names of the letters, sounds they make and words they start with. Some activities you can do at home.

- Listen to and sing the phonics song 2
- Practice writing letters (chalk, pens, colours etc.)
- Play "I spy something starting with ... (letter sound)"
- Sound out words when reading and writing.
- Here are some words to sound out and write.
- Nap, nut, nan, niho, noke, noho, bat, bug, bun, bed, bin








You can read these books that go with the phonics programme we are doing below. The link takes you to the book PDF and audio recording. <u>Kakano and Tupu - Seed Books</u>

This weeks books:









Click on the links

- Practice your kids sight words help them sound them out and once they know them they can practice writing them. (They are in their book bag if you don't have them or they learn them all and need the next sheet please let me know.)


- Read stories to your child whenever you can you can go on youtube, Epic and


Storytime Online for more books.




- Read the <u>ready to read books</u> with your child, aiming for about one a day or the phonics ones on the previous slide. I will link them in the images on next slide.

Magenta









I Can Read


click thesi





Ready by Margaret Malcolm to Read photographs by Adrian Heke






















by Dawn McMillan Ready illustrated by Martin Simpson



by Kiwa Hammond illustrated by Adele Jackson Ready to Read







Mrs Brown's Garden




by Dawn McMillan illustrated by Dede Putra


調約





















































Writing - Draw a picture then write about it!

Write a story every day.

Help children to sound out the words.

- Who is in my bubble?
- What is something fun I did today?
- What is my favorite food and why?
- Write out some instructions like a recipe
- Make up a story.



Other tasks: copy words from around the house, write out sight words from the lists on the next slides.

Sight Words

Basic Sight Words for Reading

Red	
my	there
as	oh
and	if
you	are
no	where
shouted	away
home	thank you
an	for

Basic Sight Words for Reading

Yel	low
like	play
she	not
with	they
after	help
big	this
will	little



Your kids are learning about counting to 100. Numbers before and after 20 and counting in 2's you can play games with them asking and talking about numbers and play the linked songs.

They are also learning about patterns. Can you make a pattern with items around the house and take a picture of it? What patterns can you find around the house?





We are learning about counting to 100. Numbers before and after 20 and counting in 2's you can play games with them asking and talking about numbers and play the linked songs.

<u>Algebra</u>

We are also learning about patterns. Can you make a pattern with items around the house and take a picture of it? What patterns can you find around the house?

Design a garden with a pattern of flowers or plants.

Video (Mini Movie)Video (Song)

Fractions

When we get back to school we are going to start learning about fractions! Here are some activities you can do at home to start learning about fractions-

- Help your grown up make a sandwich and cut it in half.

- Make a pile of 20 objects and split them into 2 equal groups. How many are in each group? How many would be in each group if there were 4 equal groups?

- <u>Video</u> (mini movie)



Food groups scavenger hunt:

- Find 3 items of dairy, 6 fruits or vegetables, 2 items of protein and 5 grains.

It is important to "eat a rainbow". Can you cut fruits and vegetables out of supermarket mailers and create your own food rainbow?

Can you make a healthy snack - Try this one

<u>Yoghurt Bark</u>

Fruit Jelly

<u>Bliss Balls</u>



<u>ART</u>

Photography.

Borrow your grown ups phone (if you are allowed) and take a picture of nature. Can you take a picture of something green? Something orange? A piece of sports equipment? Your bubble?

- Mix food colouring and water to make finger paints. Have a go at making a fathers day or special persons day card for the 5th of September.

JUNIOR DISTANCE LEARNING

RESPECT MYSELF

- Go to bed at the normal time and get lots of sleep
- Complete work my teacher sets me
- Try my best and don't give up
 - Only use set learning websites
- Use a computer with an adult near you to keep you safe online
- Go outside every day
 - Eat healthy snacks

RESPECT PEOPLE

- Use kind words to my family
- Let my family get their work done
- Share some work with my teacher
 - Stay in touch with friends and family
- Play nicely with my siblings and help them with their learning if I

can

RESPECT SURROUNDINGS


- Be gentle and careful with technology devices
- Keep my room tidy
- Put things away when I'm finished with them

Te Reo Maori

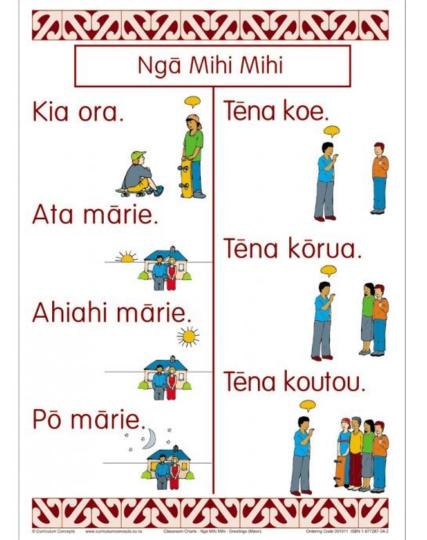
Encourage your child to practice their Pepeha.

Discuss greetings in Te reo maori









Some songs the tamariki love







The water cycle takes the water and moves it up and down and all around the Earth.











Create an obstacle course in the backyard.

Go on a nice walk with your bubble, run around the backyard 5 times

Some great videos for a wiggle are below!





Backyard obstacle Course

What can you find in your house or garage to make an obstacle course in the backyard. When you have made your obstacle course have a race with other members of your family and see who can get through the quickest.

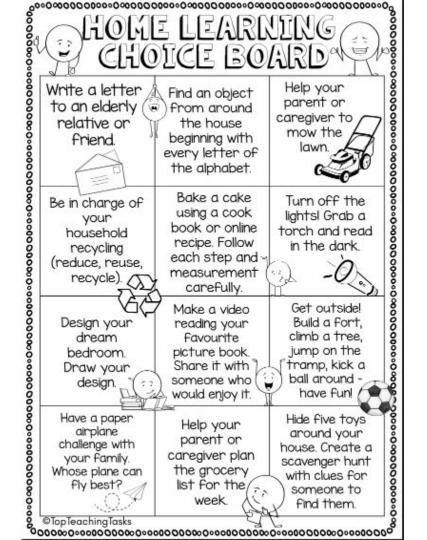


Extra activities

Dicture, ene

Try out the home learning tv links to the <u>schedule</u> <u>here</u> and TVNZ below.





Design a facemask!

Can you design a face mask using things you can find in your home. Take a photo of yourself wearing it and get someone to help you send it to your teacher.

Winners will be announced on the Junior School Facebook page.




Old BSLA phonics plus ready to read books

This link will take you to the BSLA phonics plus for families page

BSLA for Families







Listen to these stories!



